



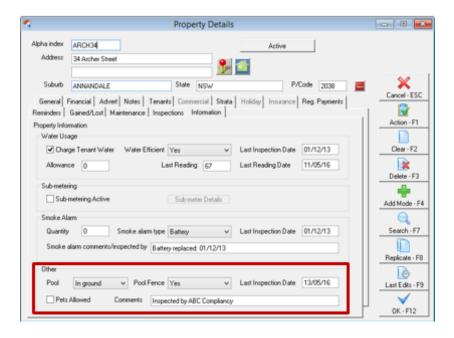
Using REST Professional to Record Pool Compliance Certificates

Due to a change in legislation, all properties in NSW with a swimming pool or spa pool must have a valid certificate of compliance or relevant occupation certificate before they can be sold or leased from 29 April 2016.

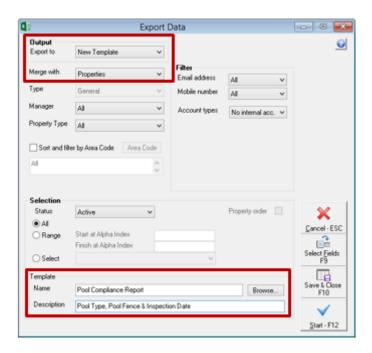
For more information please see <u>NSW Fair Trading Swimming Pools</u> & <u>NSW Government's Swimming Pool</u> <u>Register</u>.

Where to record pool compliance details in REST Professional

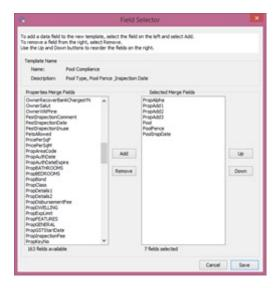
- 1. Access the Property Details screen
- 2. Click the Information Tab
- 3. Enter the Pool Type, Pool Fence and Last Inspection Date fields
- 4. Add a comment if required
- 5. Click OK F12 to save



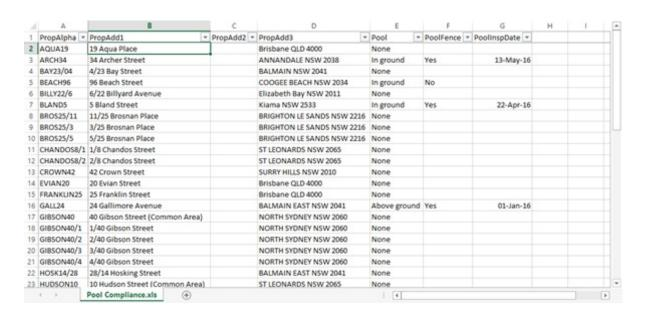
1. Go to Other > Export Data



- 2. Choose Export to New Template
- 3. Choose Merge with Properties
- 4. Choose additional filters as required eg, Property Type
- 5. Enter a Name & Description for the report
- 6. Click Select Fields F9
- 7. In the Field Selector screen, select from the Properties Merge Fields list:
 - Property Alpha and/or Property Address
 - Pool
 - Pool Fence
 - Pool Insp Date



- 8. Click Save
- 9. Back on the Export Data screen, click Start
- 10. The Report launches in Excel
- 11. Use Excel filters to refine your report



15/06/2016 11:32 am AEST